

Count on it.

# Parts Catalog

# **36cm Electric Lawn Mower**

Model No. 21180—Serial No. 311000001 and Up

# **Ordering Replacement Parts**

To order replacement parts, please supply the part number, the quantity, and the description of each part desired.

### **Understanding Reference Numbers**

Each identified part in an illustration has a reference number. The reference number for a part also appears in the parts list, along with other information about the part.

This catalog uses two special reference number formats, one to indicate parts in a service assembly and another to indicate the quantity of a given part in an illustration.

### **Service Assembly Reference Numbers**

Parts in service assemblies have reference numbers in the form a:b. The a represents the reference number of the entire service assembly and the b represents a sequential number unique to each part within the service assembly.

For example, a wheel assembly might be identified by reference number 6, the tire by 6:1, the valve by 6:2, and the wheel by 6:3. When you order the assembly identified by reference number 6, you receive all parts identified by reference numbers 6:1,6:2, and 6:3. However, you may also order any part individually. Reference numbers of this type appear in illustration and in parts lists.

### **Reference Numbers Indicating Quantity**

In an illustration, if a reference number indicates more than one part, the reference number has the form nX y. The n represents the quantity of the part, the X is the multiplication symbol, and the y represents the reference number.

For example, in an illustration, the reference number 2X 37 means that two of the parts identified by reference number 37 are indicated.

## **List of Abbreviations**

**AR:** as required **ASM:** assembly

BBC: blade brake control

BHTF: button head thread forming

**CARR:** carriage

**CCW:** counter clockwise

CW: clockwise
DEG: degrees

**DPA:** Dual Point Adjustment

ECM: electronic control module

EXT: external
FH: flat head
GA: gauge
HD: heavy-duty
HF: hex flange
HH: hex head

HHF: hex head flange

HHFTF: hex head flange thread

forming

HJ: hex jam

HLH: hex lag head

HOC: height-of-cut

HSBH: hex socket button head HSFH: hex socket flat head HSH: hex socket head

HWH: hex washer head

**HWHTF**: hex washer head thread

forming

HYD: hydraulic
LH: left hand

**LP:** Liquid Propane **NI:** nylon insert

NPTF: national pipe thread fine

**PFH:** phillips flat head **PPH:** phillips pan head

PPHTF: phillips pan head thread

forming

PRH: phillips round head PTH: phillips truss head PTO: power-take-off

RH: right hand

**ROPS:** roll-over protection system

RRB: rear roller brush
SFH: slotted fillister head
SHH: slotted hex head

SHWH: slotted hex washer head

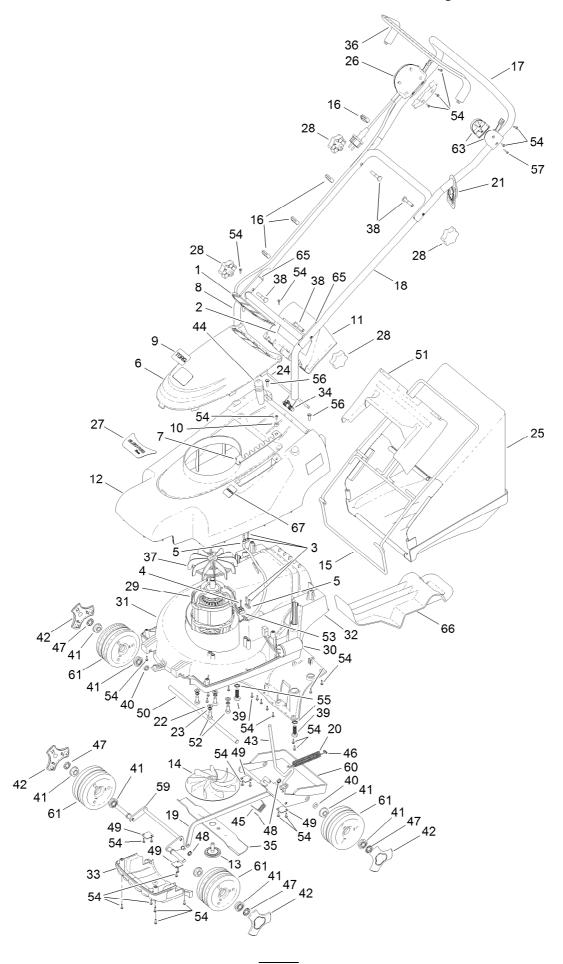
**SPH**: slotted pan head **SQH**: square head

SRH: slotted round head

STD: standard
TAP: self tapping
TTH: torx truss head

# **Contents**


# **36cm Electric Mower Assembly**




# **36cm Electric Mower Assembly (continued)**

				•			
Ref.	Part Number	Qty.	Description	Ref.	Part Number	Qty.	Description
1	111-0074	1	Vent Mesh ASM	34	HY100009	1	Spring-Deflector
2	111-4781	1	Decal-Safety Electric (China	35	HY100012	1	Cutterbar
			Only)	36	HY100017	1	Arm-Bail
3	111-0094	4	Screw	37	HY100019	1	Fan-Top, Motor
4	111-0106	1	Screw	38	HY100028	4	Bolt-Handlebar
5	111-0117	2	Clamp-Cable	39	HY100029	2	Bolt-Plastic
6	111-3932	1	Cover-Motor	40	HY100030	2	Spacer-Wheel, Rear
7	111-0539	1	Plate-HOC	41	HY100033	8	Bearing-Wheel
8	111-0540	1	Handlebar-Lower	42	111-4011	4	Cap-Hub
9	119-3808	1	Plate-Logo, Toro	43	HY100038	1	Lever-HOC
10	111-0543	1	Cover-Screw, HOC	44	HY100039	1	Knob-HOC
11	111-1042	1	Deflector-Rear	45	HY100041	1	Spring-HOC
12	111-3936	1	Cover-Top	46	HY100042	1	Pin-Spring, HOC
13	100013	1	Bolt-Fixing, Cutterbar	47	HY100047	4	Washer-Starlock, 12Mm
			(Nylon)	48	HY100048	3	Washer-Starlock, 8Mm
14	100014	1	Carrier-Cutterbar	49	HY100064	4	Plate-Pivot, Axle
15	100016	1	Frame-Grassbag	50	HY100068	1	Rod-Axle, Rear
16	100023	4	Clip-Cable	51	HY100075	1	Top-Grassbag Top
17	100024	1	Handlebar-Upper	52	HY100076	4	Bolt-Motor
18	100025	1	Handlebar-Middle	53	HY100077	1	Block-Terminal
19	100037	1	Rod-Connecting	54	HY100078	42	Screw
20	100080	1	Spring-Counter Balance	55	HY100079	2	Washer
21	100105	1	Cleat-Cable	56	HY100127	2	Screw-PPH, Thread
22	100106	4	Sealant-Liquid				Forming
23	100119	4	Washer-Spring	57	HY100128	1	Screw-PPH, Thread
24	100126	1	Rod-Deflector				Forming
25	111-4009	1	Grassbag	59	HY100503	1	Front Axle ASM
26	111-4069	1	Switch And Lead ASM	60	HY100504	1	Rear Axle ASM
27	111-4081	1	Decal-36Cm Electric	61	HY100505	4	Wheel ASM (Thin)
28	480088	4	Knob-Handlebar	63	HY100510	1	Mount Bail Arm ASM
29	HY100001	1	Motor (1.4 Kw)	65	111-0547	2	Plug-Tube
30	HY100002	1	Capacitor	66	111-4377	1	Plug-Mulching
31	HY100003	1	Underdeck	67	111-4782	1	Decal-Height Of Cut (China
32	HY100004	1	Throwplate				Only)
33	HY100006	1	Fins				

3367-912A



\_\_\_\_



\_\_\_\_

